

HOW TO MOVE HOME

A SIMPLE GUIDE TO MOVING HOME





HOW TO MOVE HOME

Moving home can be a stressful time. In this guide, we break down what tasks to do and when, so you are as prepared as possible for your moving day. Plus, we've included a handy moving checklist at the end, so you know who you need to contact to let them know you are moving home.


CONTENTS

- 4 SIX WEEKS TO GO
- 6 FOUR WEEKS TO GO
- 7 TWO WEEKS TO GO
- 8 ONE WEEK TO GO
- 9 ONE DAY TO GO
- 10 ON MOVING DAY
- 12 AT YOUR NEW HOME
- 14 MOVING CHECKLIST



SIX WEEKS TO GO


- Confirm your moving date with your ESPC agent. It is worth considering that mid-week dates are often quieter than Fridays and bank holidays for removal firms.
- You should speak to a removal firm as far in advance of the moving day as possible as they can book up quickly. Ask for recommendations from friends or relatives or visit the British Association of Removers website at bar.co.uk
- If you are planning to move without the help of a removals firm, you may be able to hire a van or get help from friends and family.
- Order new furniture as it can often have long lead times.
- Get in touch with schools and nurseries in the area to ensure that you register children as early as possible.
 You'll also need to consider ordering new uniforms etc.
- Start to have a clear out. Auction, sell, donate, recycle or freecycle anything that you don't need. It is costly to take things with you that you no longer need or want.





FOUR WEEKS TO GO


- Order packing materials. It's never too early to start packing – especially non-essential items such as books, ornaments or non-seasonal clothes. One of the mistakes people tend to make is leaving it too late to pack, adding more stress to the moving process.
- Start to contact people to tell them you are moving. Make sure to use our handy moving checklist at the end of this guide.
- You should also confirm that you are insured for your moving day. This can either be arranged through your own home insurance or may be available through your removal company.
- Start requesting insurance quotes for your new home and contents.
- Arrange for someone to look after any children or pets on moving day.





TWO WEEKS TO GO

- Redirect your mail using the Royal Mail redirect service.
- Make sure your friends and relatives have your new address.
- Let your doctor, dentist, vet, optician and any other local services know if you are moving out the area so they can remove you from their register. Register with new ones in the area you're moving to.
- Remember to cancel window cleaners, gardeners, newspapers etc.
- Create a file of key documents to hand over to the people who will be moving into your old home. Include instruction leaflets, information on heating systems and appliances, details of rubbish collections and recycling schemes.
- Round up all the keys to your home so that you can pass these to your solicitor. Your solicitor will be able to advise you about their process for key collections and exchanges.





ONE WEEK TO GO

Confirm the arrival times with your moving company (if you have one) and make sure that the movers have details of your new address in advance.



ONE DAY TO GO

- Make sure to defrost the freezer and empty the kitchen cupboards.
- Pack a moving day survival kit! Tea, coffee, biscuits, kettle, toilet roll, bed linens – all the essentials that you will need on your arrival at your new home.






ON MOVING DAY

- Ensure that the movers have your mobile number and that you have theirs.
- Record all meter readings if possible, take a photo.
- Check that all windows are secure and that utilities are turned off.
- Make sure to give the property a good clean and leave it in as a good a state as possible.
- Do a final check once the van is loaded to ensure that everything has been taken with you, and remember to double check the garden, shed and garage.
- Collect the keys for your new home from your solicitor.



AT YOUR NEW HOME

- Put key documents somewhere safe when you arrive at your new home so they won't get lost with different people moving boxes and furniture around.
- Read utility meters again take a photo if possible.
- It can be a good idea to change the locks in your new home.
- Have the boiler serviced and the electrical wiring checked.





ADDRESS CHANGE CHECKLIST

GOVERNMENT BODIES

□ Vehicle registration – DVLA

Driver's licence – DVLA

□ HMRC

□ Electoral register

UTILITY SUPPLIERS

- □ Mobile phone providers
- □ Broadband provider
- □ Telephone provider
- □ TV provider
- □ Gas and electricity provider

□ TV licencing

FINANCIAL INSTITUTIONS

□ Insurance provider

- Credit card provider
- □ Bank and/or building society
- Pensions and investment provider
- Loyalty cards

HEALTH SERVICES

Doctor

Dentist

Optician

□ Vet

WORK AND EDUCATION CONTACTS

□ Employer

□ School

□ Nursery

LEISURE AND FAMILY ACTIVITIES

□ Gyms

- Charities you support
- Newspapers or magazine subscriptions







The initial consultation with an adviser is free and without obligation. Thereafter, ESPC Mortgages' charges for mortgage advice are usually £350 (£295 for First Time Buyers). YOUR HOME MAY BE REPOSSESSED IF YOU DO NOT KEEP UP THE REPAYMENTS ON YOUR MORTGAGE OR OTHER LOANS SECURED AGAINST IT. ESPC (UK) Ltd is an Appointed Representative of Lyncombe Consultants Ltd which is authorised and regulated by the Financial Conduct Authority.